STAKEHOLDER FEEDBACK REPORT 2019-20 TO 2015-16

# Stakeholder feedback report on curriculum (Students, Teachers, Employers and Alumni) Academic Session 2015-16

#### SUMMARY OF FEEDBACK OBTAINED FORM STAKEHOLDERS

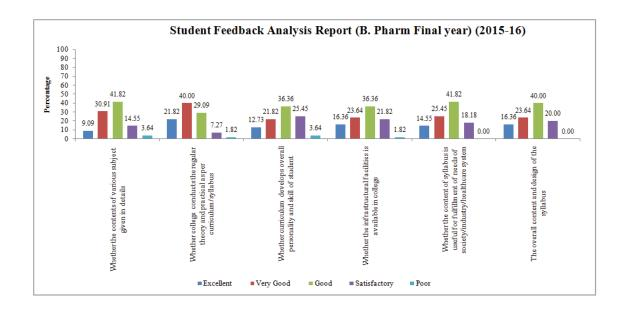
SN	Stakehold		No. of feedback collected	
		B. Pharm Final Year	55	
1	Student Feedback on Construction	B. Pharm Third Year	50	
1	Student Feedback on Curriculum	B. Pharm Second Year	47	
		B. Pharm First Year	56	
2	Teacher Feedback on Curriculum	Faculty members	17	
3	Employer Feedback on Curriculum		02	
4	Alumni Feedback on Curriculum		20	

SEAL SEAL \*Chandraout\*

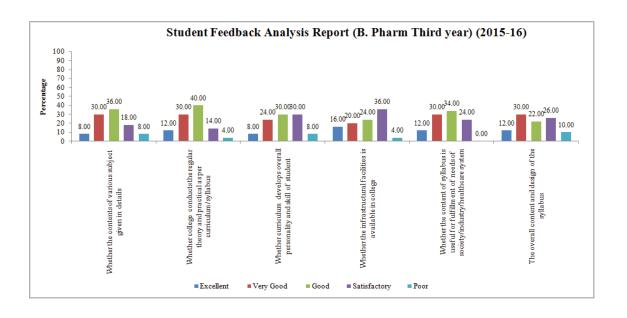
Dr. Satish B. Kosalge

Principal
M-Tech College of Pharmacy
CHANDRAPUR.

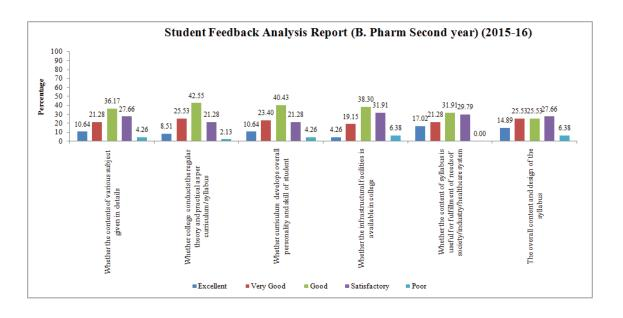
	Student Feedback Analysis Report 2015-16						
	B. Pharm Fina	al year (Tota	l student	s- 55)			
		Per	centage o	of Stude	nt who answer	ed	
SN	Questions	Excellent	Very Good	Good	Satisfactory	Poor	
1	Whether the contents of various subject given in details	9.09	30.91	41.82	14.55	3.64	
2	Whether college conducts the regular theory and practical as per curriculum/syllabus	21.82	40.00	29.09	7.27	1.82	
3	Whether curriculum develops overall personality and skill of student	12.73	21.82	36.36	25.45	3.64	
4	Whether the infrastructural facilities is available in college	16.36	23.64	36.36	21.82	1.82	
5	Whether the content of syllabus is useful for fulfillment of needs of society/industry/healthcare system	14.55	25.45	41.82	18.18	0.00	
6	The overall content and design of the syllabus	16.36	23.64	40.00	20.00	0.00	



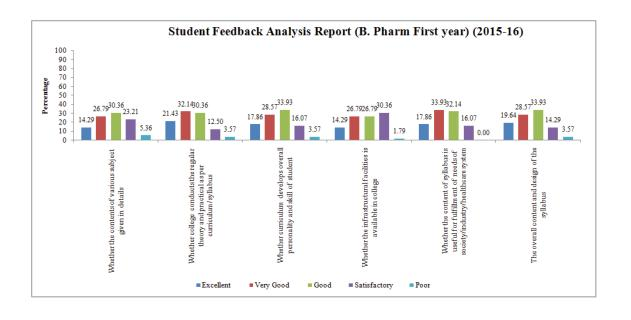
	Students Feedback Analysis Report 2015-16						
	B. Pharm Thir						
		Per	centage o	of Studer	nt who answer	ed	
SN	Questions	Excellent	Very Good	Good	Satisfactory	Poor	
1	Whether the contents of various subject given in details	8.00	30.00	36.00	18.00	8.00	
2	Whether college conducts the regular theory and practical as per curriculum/syllabus	12.00	30.00	40.00	14.00	4.00	
3	Whether curriculum develops overall personality and skill of student	8.00	24.00	30.00	30.00	8.00	
4	Whether the infrastructural facilities is available in college	16.00	20.00	24.00	36.00	4.00	
5	Whether the content of syllabus is useful for fulfillment of needs of society/industry/healthcare system	12.00	30.00	34.00	24.00	0.00	
6	The overall content and design of the syllabus	12.00	30.00	22.00	26.00	10.00	



	Students Feedback Analysis Report 2015-16						
	B. Pharm Secon	nd year (To	tal studer	nts-47)			
		Per	centage of	of Studen	nt who answer	ed	
SN	Questions	Excellent	Very Good	Good	Satisfactory	Poor	
1	Whether the contents of various subject given in details	10.64	21.28	36.17	27.66	4.26	
2	Whether college conducts the regular theory and practical as per curriculum/syllabus	8.51	25.53	42.55	21.28	2.13	
3	Whether curriculum develops overall personality and skill of student	10.64	23.40	40.43	21.28	4.26	
4	Whether the infrastructural facilities is available in college	4.26	19.15	38.30	31.91	6.38	
5	Whether the content of syllabus is useful for fulfillment of needs of society/industry/healthcare system	17.02	21.28	31.91	29.79	0.00	
6	The overall content and design of the syllabus	14.89	25.53	25.53	27.66	6.38	



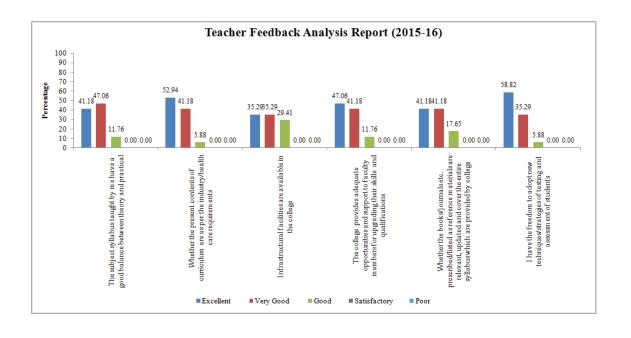
	Students Feedback Analysis Report 2015-16						
	B. Pharm Firs						
		Per	centage of	of Studen	nt who answer	ed	
SN	Questions	Excellent	Very Good	Good	Satisfactory	Poor	
1	Whether the contents of various subject given in details	14.29	26.79	30.36	23.21	5.36	
2	Whether college conducts the regular theory and practical as per curriculum/syllabus	21.43	32.14	30.36	12.50	3.57	
3	Whether curriculum develops overall personality and skill of student	17.86	28.57	33.93	16.07	3.57	
4	Whether the infrastructural facilities is available in college	14.29	26.79	26.79	30.36	1.79	
5	Whether the content of syllabus is useful for fulfillment of needs of society/industry/healthcare system	17.86	33.93	32.14	16.07	0.00	
6	The overall content and design of the syllabus	19.64	28.57	33.93	14.29	3.57	



### $Stakeholder\ feedback\ report\ on\ curriculum$

### (Students, Teachers, Employers and Alumni)

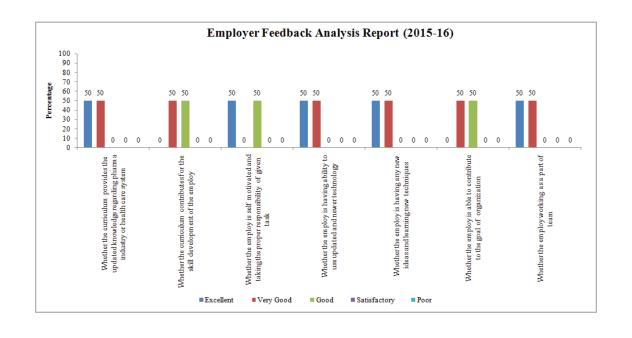
	Teacher Feedba	ck Analysis	Report 2	015-16			
	Total number of teacher 17						
		Per	centage of teacher who answered			ed	
SN	Questions	Excellent	Very Good	Good	Satisfactory	Poor	
1	The subject syllabus taught by me have a good balance between theory and practical	41.18	47.06	11.76	0.00	0.00	
2	Whether the present contents of curriculum are as per the industry/health care requirements	52.94	41.18	5.88	0.00	0.00	
3	Infrastructural facilities are available in the college	35.29	35.29	29.41	0.00	0.00	
4	The college provides adequate opportunities and support to faculty members for upgrading their skills and qualifications	47.06	41.18	11.76	0.00	0.00	
5	Whether the books/journals etc. prescribed/listed as reference materials are relevant, updated and cover the entire syllabus which are provided by college	41.18	41.18	17.65	0.00	0.00	
6	I have the freedom to adopt new techniques/strategies of testing and assessment of students	58.82	35.29	5.88	0.00	0.00	



### Stakeholder feedback report on curriculum

### (Students, Teachers, Employers and Alumni)

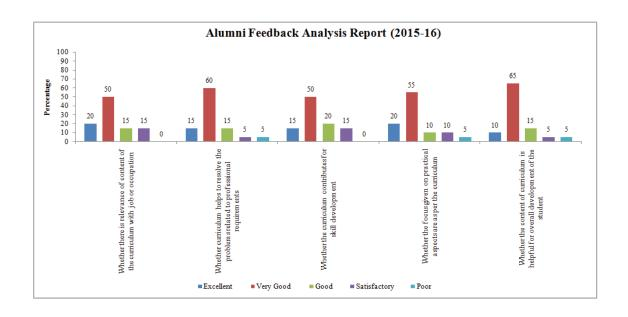
	Employers Feedback Analysis Report 2015-16						
	Total number of employer 02						
		Perc	centage of employer who answe			red	
SN	Questions	Excellent	Very Good	Good	Satisfactory	Poor	
1	Whether the curriculum provides the updated knowledge regarding pharma industry or health care system	50	50	0	0	0	
2	Whether the curriculum contributes for the skill development of the employ	0	50	50	0	0	
3	Whether the employ is self motivated and taking the proper responsibility of given task	50	0	50	0	0	
4	Whether the employ is having ability to use updated and newer technology	50	50	0	0	0	
5	Whether the employ is having any new ideas and learning new techniques	50	50	0	0	0	
6	Whether the employ is able to contribute to the goal of organization	0	50	50	0	0	
7	Whether the employ working as a part of team	50	50	0	0	0	



## Stakeholder feedback report on curriculum

### (Students, Teachers, Employers and Alumni)

	Alumni Feedback Analysis Report 2015-16							
	Total number of alumni 20							
		Per	centage o	of Alumi	ni who answer	ed		
SN	Questions	Excellent	Very Good	Good	Satisfactory	Poor		
1	Whether there is relevance of content of the curriculum with job or occupation	20.00	50.00	15.00	15.00	0.00		
2	Whether curriculum helps to resolve the problems related to professional requirements	15.00	60.00	15.00	5.00	5.00		
3	Whether the curriculum contributes for skill development	15.00	50.00	20.00	15.00	0.00		
4	Whether the focus given on practical aspects are as per the curriculum	20.00	55.00	10.00	10.00	5.00		
5	Whether the content of curriculum is helpful for overall development of the student	10.00	65.00	15.00	5.00	5.00		



# Stakeholder feedback report on curriculum (Students, Teachers, Employers and Alumni) Academic Session 2016-17

### SUMMARY OF FEEDBACK OBTAINED FORM STAKEHOLDERS

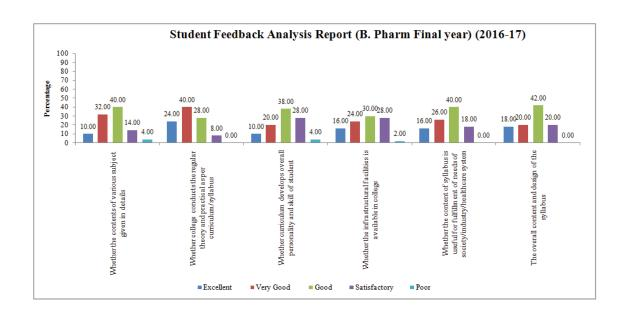
SN	Stakehold		No. of feedback collected	
		B. Pharm Final Year	50	
1	Student Feedback on Comissions	B. Pharm Third Year	40	
1.	Student Feedback on Curriculum	B. Pharm Second Year	61	
		B. Pharm First Year	-	
2	Teacher Feedback on Curriculum	Faculty Members	17	
3	Employer Feedback on Curriculum	mployer Feedback on Curriculum		
4	Alumni Feedback on Curriculum		35	

Dr. Satish B. Kosalge

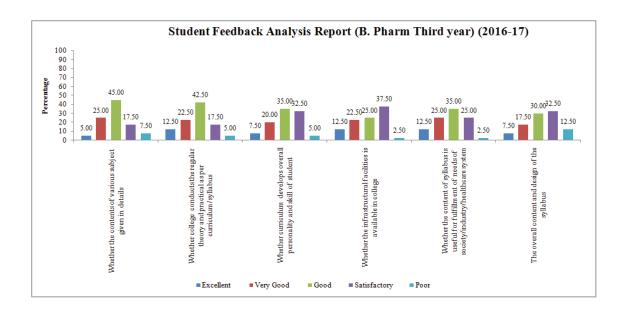
Principal
Mi-Tech College of Pharmacy
CHANDRAPUR.



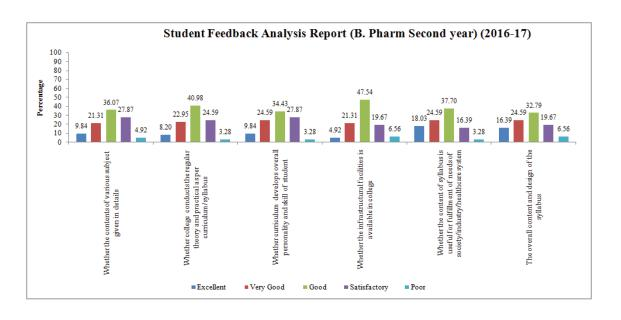
	Student Feedback Analysis Report 2016-17							
	B. Pharm Final year (Total students- 50)							
		Per	centage o	of Studer	nt who answer	ed		
SN	Questions	Excellent	Very Good	Good	Satisfactory	Poor		
1	Whether the contents of various subject given in details	10.00	32.00	40.00	14.00	4.00		
2	Whether college conducts the regular theory and practical as per curriculum/syllabus	24.00	40.00	28.00	8.00	0.00		
3	Whether curriculum develops overall personality and skill of student	10.00	20.00	38.00	28.00	4.00		
4	Whether the infrastructural facilities is available in college	16.00	24.00	30.00	28.00	2.00		
5	Whether the content of syllabus is useful for fulfillment of needs of society/industry/healthcare system	16.00	26.00	40.00	18.00	0.00		
6	The overall content and design of the syllabus	18.00	20.00	42.00	20.00	0.00		



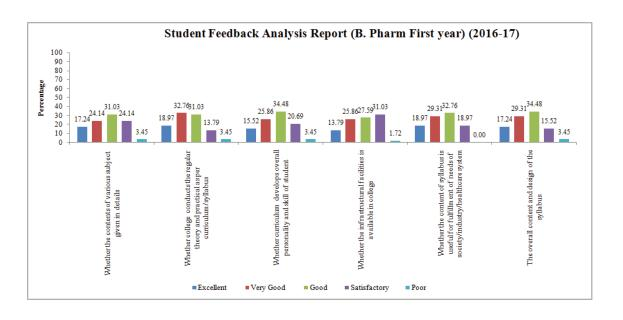
	Students Feedback Analysis Report 2016-17						
	B. Pharm Thir	d year (Tota	al student	s- 40)			
		Per	centage o	of Studer	nt who answer	ed	
SN	Questions	Excellent	Very Good	Good	Satisfactory	Poor	
1	Whether the contents of various subject given in details	5.00	25.00	45.00	17.50	7.50	
2	Whether college conducts the regular theory and practical as per curriculum/syllabus	12.50	22.50	42.50	17.50	5.00	
3	Whether curriculum develops overall personality and skill of student	7.50	20.00	35.00	32.50	5.00	
4	Whether the infrastructural facilities is available in college	12.50	22.50	25.00	37.50	2.50	
5	Whether the content of syllabus is useful for fulfillment of needs of society/industry/healthcare system	12.50	25.00	35.00	25.00	2.50	
6	The overall content and design of the syllabus	7.50	17.50	30.00	32.50	12.50	



	Students Feedback Analysis Report 2016-17						
	B. Pharm Secon	nd year (To	tal studer	its- 61)			
		Per	centage of	of Studer	nt who answer	ed	
SN	Questions	Excellent	Very Good	Good	Satisfactory	Poor	
1	Whether the contents of various subject given in details	9.84	21.31	36.07	27.87	4.92	
2	Whether college conducts the regular theory and practical as per curriculum/syllabus	8.20	22.95	40.98	24.59	3.28	
3	Whether curriculum develops overall personality and skill of student	9.84	24.59	34.43	27.87	3.28	
4	Whether the infrastructural facilities is available in college	4.92	21.31	47.54	19.67	6.56	
5	Whether the content of syllabus is useful for fulfillment of needs of society/industry/healthcare system	18.03	24.59	37.70	16.39	3.28	
6	The overall content and design of the syllabus	16.39	24.59	32.79	19.67	6.56	



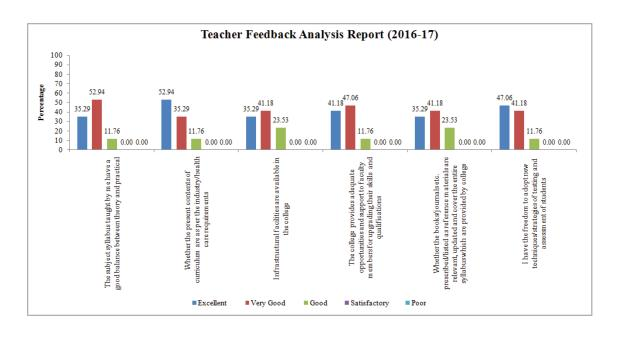
	Students Feedback Analysis Report 2016-17							
	B. Pharm Firs							
		Per	centage of	of Studen	nt who answer	ed		
SN	Questions	Excellent	Very Good	Good	Satisfactory	Poor		
1	Whether the contents of various subject given in details	17.24	24.14	31.03	24.14	3.45		
2	Whether college conducts the regular theory and practical as per curriculum/syllabus	18.97	32.76	31.03	13.79	3.45		
3	Whether curriculum develops overall personality and skill of student	15.52	25.86	34.48	20.69	3.45		
4	Whether the infrastructural facilities is available in college	13.79	25.86	27.59	31.03	1.72		
5	Whether the content of syllabus is useful for fulfillment of needs of society/industry/healthcare system	18.97	29.31	32.76	18.97	0.00		
6	The overall content and design of the syllabus	17.24	29.31	34.48	15.52	3.45		



### $Stakeholder\ feedback\ report\ on\ curriculum$

### (Students, Teachers, Employers and Alumni)

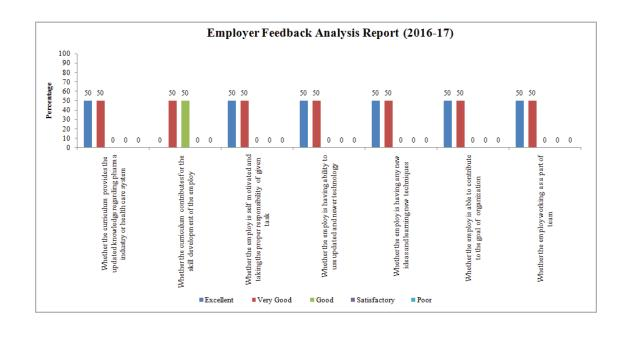
	Teacher Feedback Analysis Report 2016-17							
	Total n	umber of tea						
		Per	Percentage of teacher who answered			ed		
SN	Questions	Excellent	Very Good	Good	Satisfactory	Poor		
1	The subject syllabus taught by me have a good balance between theory and practical	35.29	52.94	11.76	0.00	0.00		
2	Whether the present contents of curriculum are as per the industry/health care requirements	52.94	35.29	11.76	0.00	0.00		
3	Infrastructural facilities are available in the college	35.29	41.18	23.53	0.00	0.00		
4	The college provides adequate opportunities and support to faculty members for upgrading their skills and qualifications	41.18	47.06	11.76	0.00	0.00		
5	Whether the books/journals etc. prescribed/listed as reference materials are relevant, updated and cover the entire syllabus which are provided by college	35.29	41.18	23.53	0.00	0.00		
6	I have the freedom to adopt new techniques/strategies of testing and assessment of students	47.06	41.18	11.76	0.00	0.00		



### Stakeholder feedback report on curriculum

### (Students, Teachers, Employers and Alumni)

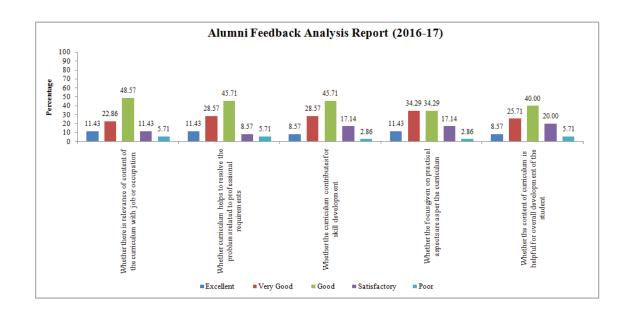
	Employers Feedback Analysis Report 2016-17							
	Total nu	mber of emp						
		Pero	entage of	femploy	er who answe	red		
SN	Questions	Excellent	Very Good	Good	Satisfactory	Poor		
1	Whether the curriculum provides the updated knowledge regarding pharma industry or health care system	50	50	0	0	0		
2	Whether the curriculum contributes for the skill development of the employ	0	50	50	0	0		
3	Whether the employ is self motivated and taking the proper responsibility of given task	50	50	0	0	0		
4	Whether the employ is having ability to use updated and newer technology	50	50	0	0	0		
5	Whether the employ is having any new ideas and learning new techniques	50	50	0	0	0		
6	Whether the employ is able to contribute to the goal of organization	50	50	0	0	0		
7	Whether the employ working as a part of team	50	50	0	0	0		



### Stakeholder feedback report on curriculum

### (Students, Teachers, Employers and Alumni)

	Alumni Feedback Analysis Report 2016-17							
	Total number of alumni 35							
		Pe	rcentage	of alumr	i who answere	ed		
SN	Questions	Excellent	Very Good	Good	Satisfactory	Poor		
1	Whether there is relevance of content of the curriculum with job or occupation	11.43	22.86	48.57	11.43	5.71		
2	Whether curriculum helps to resolve the problems related to professional requirements	11.43	28.57	45.71	8.57	5.71		
3	Whether the curriculum contributes for skill development	8.57	28.57	45.71	17.14	2.86		
4	Whether the focus given on practical aspects are as per the curriculum	11.43	34.29	34.29	17.14	2.86		
5	Whether the content of curriculum is helpful for overall development of the student	8.57	25.71	40.00	20.00	5.71		



# Stakeholder feedback report on curriculum (Students, Teachers, Employers and Alumni) Academic Session 2017-18

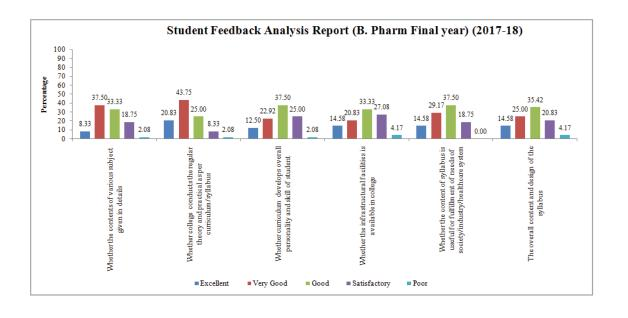
#### SUMMARY OF FEEDBACK OBTAINED FORM STAKEHOLDERS

SN	Stakehol	der	No. of feedback collected
		B. Pharm Final Year	48
	Student Feedback on Curriculum	B. Pharm Third Year	50
1		B. Pharm Second Year	65
		B. Pharm First Year	52
	>	D. Pharm First Year	40
_	T 1 P II 1 0 1 1	B. Pharm Faculty members	17
2	Teacher Feedback on Curriculum	D. Pharm Faculty members	07
3	Employer Feedback on Curriculum		02
4	Alumni Feedback on Curriculum		40

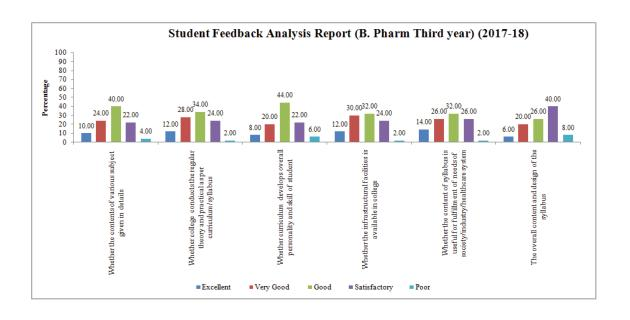
College O. Pharmer & College O

Dr. Satish B. Kosalge
Principal
No. Tech College of Pharmacy
CHANDRAPUR.

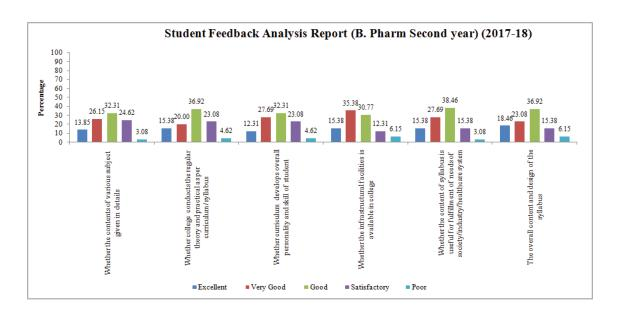
	Student Feedba	ck Analysis	Report 2	017-18		
	B. Pharm Fina	•	_			
		Per	centage o	of Studer	nt who answer	ed
SN	Questions	Excellent	Very Good	Good	Satisfactory	Poor
1	Whether the contents of various subject given in details	8.33	37.50	33.33	18.75	2.08
2	Whether college conducts the regular theory and practical as per curriculum/syllabus	20.83	43.75	25.00	8.33	2.08
3	Whether curriculum develops overall personality and skill of student	12.50	22.92	37.50	25.00	2.08
4	Whether the infrastructural facilities is available in college	14.58	20.83	33.33	27.08	4.17
5	Whether the content of syllabus is useful for fulfillment of needs of society/industry/healthcare system	14.58	29.17	37.50	18.75	0.00
6	The overall content and design of the syllabus	14.58	25.00	35.42	20.83	4.17



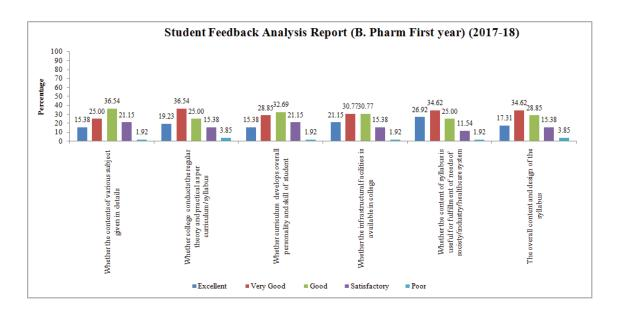
	Students Feedba	ack Analysis	Report 2	2017-18		
	B. Pharm Thir	d year (Tota	al student	s- 50)		
		Per	centage o	of Studer	nt who answer	ed
SN	Questions	Excellent	Very Good	Good	Satisfactory	Poor
1	Whether the contents of various subject given in details	10.00	24.00	40.00	22.00	4.00
2	Whether college conducts the regular theory and practical as per curriculum/syllabus	12.00	28.00	34.00	24.00	2.00
3	Whether curriculum develops overall personality and skill of student	8.00	20.00	44.00	22.00	6.00
4	Whether the infrastructural facilities is available in college	12.00	30.00	32.00	24.00	2.00
5	Whether the content of syllabus is useful for fulfillment of needs of society/industry/healthcare system	14.00	26.00	32.00	26.00	2.00
6	The overall content and design of the syllabus	6.00	20.00	26.00	40.00	8.00



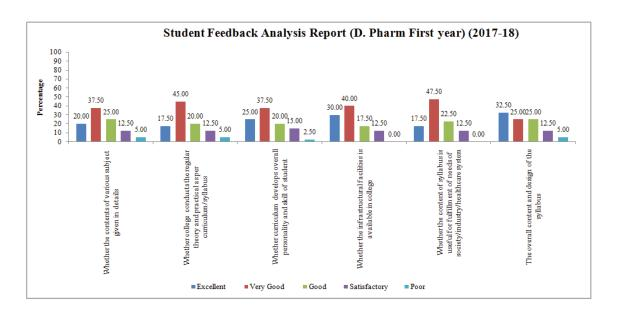
	Students Feedback Analysis Report 2017-18							
	B. Pharm Secon	•						
		Per	centage o	of Studen	nt who answer	ed		
SN	Questions	Excellent	Very Good	Good	Satisfactory	Poor		
1	Whether the contents of various subject given in details	13.85	26.15	32.31	24.62	3.08		
2	Whether college conducts the regular theory and practical as per curriculum/syllabus	15.38	20.00	36.92	23.08	4.62		
3	Whether curriculum develops overall personality and skill of student	12.31	27.69	32.31	23.08	4.62		
4	Whether the infrastructural facilities is available in college	15.38	35.38	30.77	12.31	6.15		
5	Whether the content of syllabus is useful for fulfillment of needs of society/industry/healthcare system	15.38	27.69	38.46	15.38	3.08		
6	The overall content and design of the syllabus	18.46	23.08	36.92	15.38	6.15		



	Students Feedback Analysis Report 2017-18							
	B. Pharm Firs	t year (Tota	l student	s- 52)				
		Per	centage o	of Studer	nt who answer	ed		
SN	Questions	Excellent	Very Good	Good	Satisfactory	Poor		
1	Whether the contents of various subject given in details	15.38	25.00	36.54	21.15	1.92		
2	Whether college conducts the regular theory and practical as per curriculum/syllabus	19.23	36.54	25.00	15.38	3.85		
3	Whether curriculum develops overall personality and skill of student	15.38	28.85	32.69	21.15	1.92		
4	Whether the infrastructural facilities is available in college	21.15	30.77	30.77	15.38	1.92		
5	Whether the content of syllabus is useful for fulfillment of needs of society/industry/healthcare system	26.92	34.62	25.00	11.54	1.92		
6	The overall content and design of the syllabus	17.31	34.62	28.85	15.38	3.85		

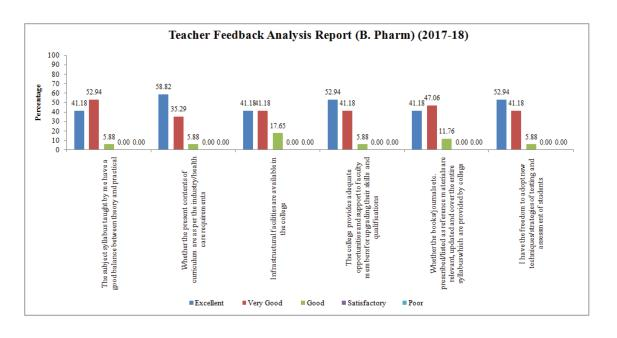


	Students Feedback Analysis Report 2017-18							
	D. Pharm Firs	t year (Tota	ıl student	s- 40)				
		Per	centage o	of Studer	nt who answer	ed		
SN	Questions	Excellent	Very Good	Good	Satisfactory	Poor		
1	Whether the contents of various subject given in details	20.00	37.50	25.00	12.50	5.00		
2	Whether college conducts the regular theory and practical as per curriculum/syllabus	17.50	45.00	20.00	12.50	5.00		
3	Whether curriculum develops overall personality and skill of student	25.00	37.50	20.00	15.00	2.50		
4	Whether the infrastructural facilities is available in college	30.00	40.00	17.50	12.50	0.00		
5	Whether the content of syllabus is useful for fulfillment of needs of society/industry/healthcare system	17.50	47.50	22.50	12.50	0.00		
6	The overall content and design of the syllabus	32.50	25.00	25.00	12.50	5.00		



# Stakeholder feedback report on curriculum (Students, Teachers, Employers and Alumni)

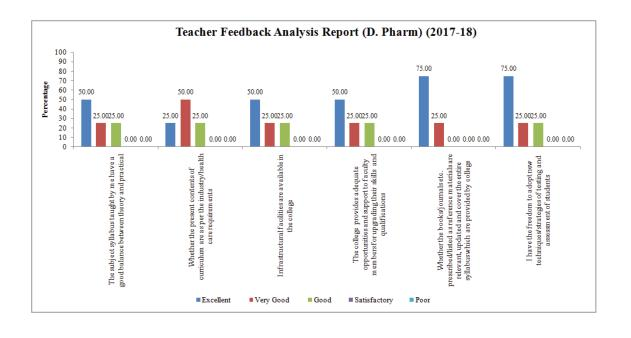
	Teacher Feedback Analysis Report 2017-18							
	Total number of teacher (B. Pharm)17							
		Per	rcentage (	of teache	er who answere	ed		
SN	Questions	Excellent	Very Good	Good	Satisfactory	Poor		
1	The subject syllabus taught by me have a good balance between theory and practical	41.18	52.94	5.88	0.00	0.00		
2	Whether the present contents of curriculum are as per the industry/health care requirements	58.82	35.29	5.88	0.00	0.00		
3	Infrastructural facilities are available in the college	41.18	41.18	17.65	0.00	0.00		
4	The college provides adequate opportunities and support to faculty members for upgrading their skills and qualifications	52.94	41.18	5.88	0.00	0.00		
5	Whether the books/journals etc. prescribed/listed as reference materials are relevant, updated and cover the entire syllabus which are provided by college	41.18	47.06	11.76	0.00	0.00		
6	I have the freedom to adopt new techniques/strategies of testing and assessment of students	52.94	41.18	5.88	0.00	0.00		



### Stakeholder feedback report on curriculum

### (Students, Teachers, Employers and Alumni)

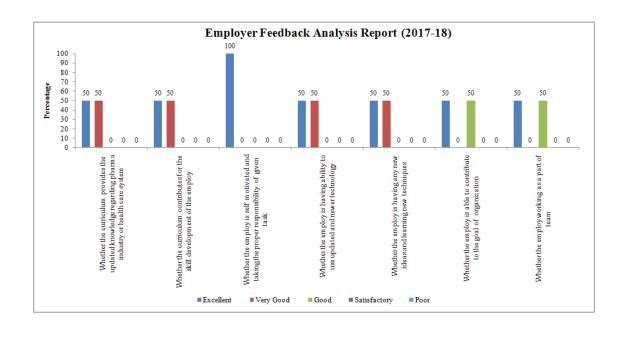
	Teacher Feedback Analysis Report 2017-18							
	Total number of teacher (D. Pharm) 04							
		Per	rcentage	of teache	er who answere	ed		
SN	Questions	Excellent	Very Good	Good	Satisfactory	Poor		
1	The subject syllabus taught by me have a good balance between theory and practical	50.00	25.00	25.00	0.00	0.00		
2	Whether the present contents of curriculum are as per the industry/health care requirements	25.00	50.00	25.00	0.00	0.00		
3	Infrastructural facilities are available in the college	50.00	25.00	25.00	0.00	0.00		
4	The college provides adequate opportunities and support to faculty members for upgrading their skills and qualifications	50.00	25.00	25.00	0.00	0.00		
5	Whether the books/journals etc. prescribed/listed as reference materials are relevant, updated and cover the entire syllabus which are provided by college	75.00	25.00	0.00	0.00	0.00		
6	I have the freedom to adopt new techniques/strategies of testing and assessment of students	75.00	25.00	25.00	0.00	0.00		



### Stakeholder feedback report on curriculum

### (Students, Teachers, Employers and Alumni)

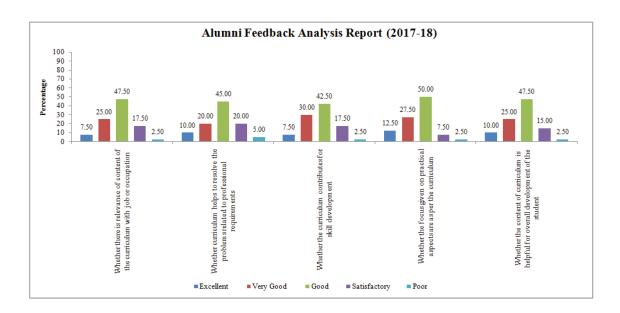
	Employers Feedback Analysis Report 2017-18						
	Total nu	mber of emp					
		Perc	Percentage of employer who answer				
SN	Questions	Excellent	Very Good	Good	Satisfactory	Poor	
1	Whether the curriculum provides the updated knowledge regarding pharma industry or health care system	50	50	0	0	0	
2	Whether the curriculum contributes for the skill development of the employ	50	50	0	0	0	
3	Whether the employ is self motivated and taking the proper responsibility of given task	100	0	0	0	0	
4	Whether the employ is having ability to use updated and newer technology	50	50	0	0	0	
5	Whether the employ is having any new ideas and learning new techniques	50	50	0	0	0	
6	Whether the employ is able to contribute to the goal of organization	50	0	50	0	0	
7	Whether the employ working as a part of team	50	0	50	0	0	



## Stakeholder feedback report on curriculum

### (Students, Teachers, Employers and Alumni)

	Alumni Feedback Analysis Report 2017-18							
	Total number of alumni 40							
		Pe	rcentage	of alumr	i who answere	ed		
SN	Questions	Excellent	Very Good	Good	Satisfactory	Poor		
1	Whether there is relevance of content of the curriculum with job or occupation	7.50	25.00	47.50	17.50	2.50		
2	Whether curriculum helps to resolve the problems related to professional requirements	10.00	20.00	45.00	20.00	5.00		
3	Whether the curriculum contributes for skill development	7.50	30.00	42.50	17.50	2.50		
4	Whether the focus given on practical aspects are as per the curriculum	12.50	27.50	50.00	7.50	2.50		
5	Whether the content of curriculum is helpful for overall development of the student	10.00	25.00	47.50	15.00	2.50		



# Stakeholder feedback report on curriculum (Students, Teachers, Employers and Alumni) Academic Session 2018-19

### SUMMARY OF FEEDBACK OBTAINED FORM STAKEHOLDERS

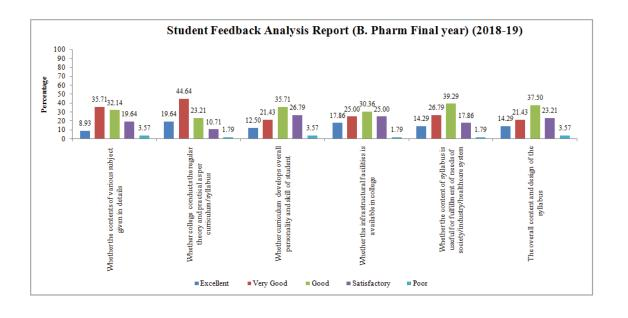
SN	Stakehol	No. of feedback collected	
		B. Pharm Final Year	56
	Student Feedback on Curriculum	B. Pharm Third Year	54
1		B. Pharm Second Year	63
1		B. Pharm First Year	53
		D. Pharm Second Year	28
		D. Pharm first Year	55
_		B. Pharm Faculty members	17
2	Teacher Feedback on Curriculum	D. Pharm Faculty members	07
3	Employer Feedback on Curriculum	02	
4	Alumni Feedback on Curriculum	46	

SEAL SEAL SEAL SEAL SEAL

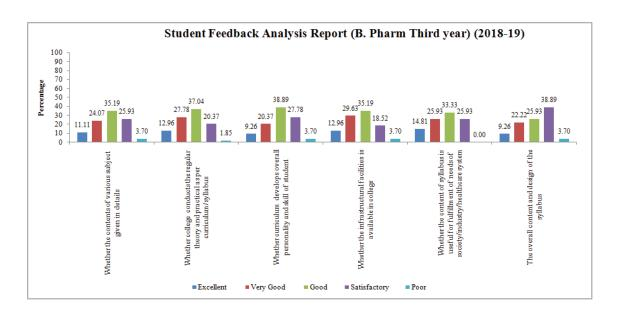
Dr. Satish B. Kosalge
Principal
M-Tech College of Pharmacy
CHANDRAPUR.



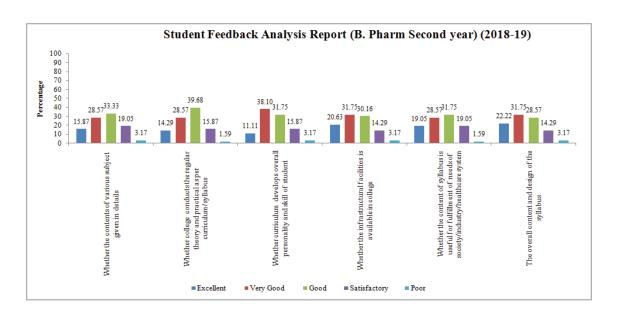
	Student Feedback Analysis Report 2018-19								
	B. Pharm Final year (Total students- 56)								
		Per	centage of	of Studer	nt who answer	ed			
SN	Questions	Excellent	Very Good	Good	Satisfactory	Poor			
1	Whether the contents of various subject given in details	8.93	35.71	32.14	19.64	3.57			
2	Whether college conducts the regular theory and practical as per curriculum/syllabus	19.64	44.64	23.21	10.71	1.79			
3	Whether curriculum develops overall personality and skill of student	12.50	21.43	35.71	26.79	3.57			
4	Whether the infrastructural facilities is available in college	17.86	25.00	30.36	25.00	1.79			
5	Whether the content of syllabus is useful for fulfillment of needs of society/industry/healthcare system	14.29	26.79	39.29	17.86	1.79			
6	The overall content and design of the syllabus	14.29	21.43	37.50	23.21	3.57			



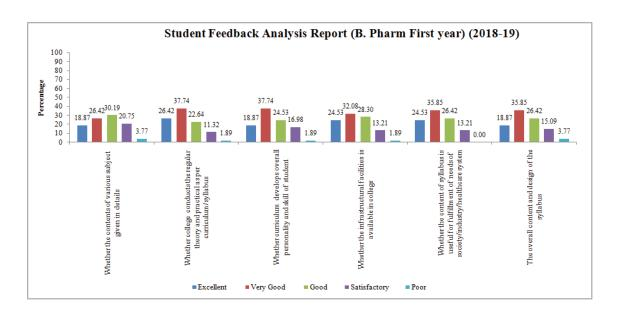
	Students Feedback Analysis Report 2018-19								
	B. Pharm Third year (Total students- 54)								
		Per	centage o	of Studer	nt who answer	ed			
SN	Questions	Excellent	Very Good	Good	Satisfactory	Poor			
1	Whether the contents of various subject given in details	11.11	24.07	35.19	25.93	3.70			
2	Whether college conducts the regular theory and practical as per curriculum/syllabus	12.96	27.78	37.04	20.37	1.85			
3	Whether curriculum develops overall personality and skill of student	9.26	20.37	38.89	27.78	3.70			
4	Whether the infrastructural facilities is available in college	12.96	29.63	35.19	18.52	3.70			
5	Whether the content of syllabus is useful for fulfillment of needs of society/industry/healthcare system	14.81	25.93	33.33	25.93	0.00			
6	The overall content and design of the syllabus	9.26	22.22	25.93	38.89	3.70			



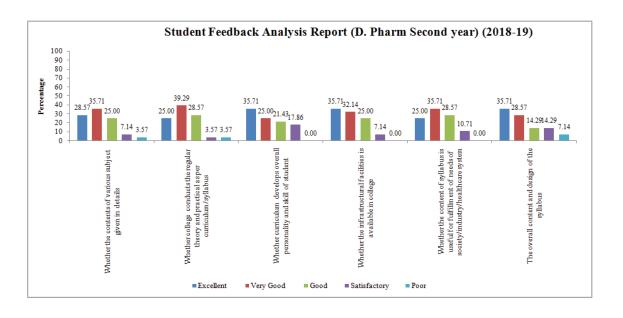
	Students Feedback Analysis Report 2018-19								
	B. Pharm Second year (Total students-63)								
		Per	centage of	of Studer	nt who answer	ed			
SN	Questions	Excellent	Very Good	Good	Satisfactory	Poor			
1	Whether the contents of various subject given in details	15.87	28.57	33.33	19.05	3.17			
2	Whether college conducts the regular theory and practical as per curriculum/syllabus	14.29	28.57	39.68	15.87	1.59			
3	Whether curriculum develops overall personality and skill of student	11.11	38.10	31.75	15.87	3.17			
4	Whether the infrastructural facilities is available in college	20.63	31.75	30.16	14.29	3.17			
5	Whether the content of syllabus is useful for fulfillment of needs of society/industry/healthcare system	19.05	28.57	31.75	19.05	1.59			
6	The overall content and design of the syllabus	22.22	31.75	28.57	14.29	3.17			



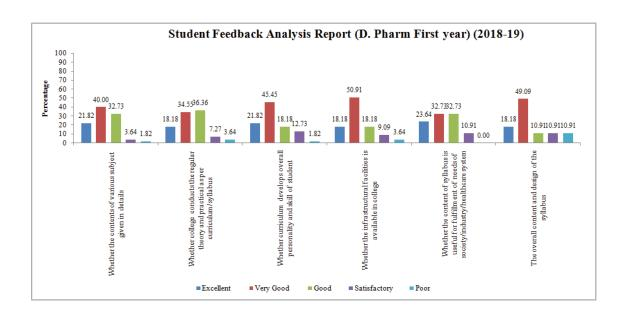
	Students Feedback Analysis Report 2018-19							
	B. Pharm First year (Total students-53)							
		Per	centage o	of Studer	nt who answer	ed		
SN	Questions	Excellent	Very Good	Good	Satisfactory	Poor		
1	Whether the contents of various subject given in details	18.87	26.42	30.19	20.75	3.77		
2	Whether college conducts the regular theory and practical as per curriculum/syllabus	26.42	37.74	22.64	11.32	1.89		
3	Whether curriculum develops overall personality and skill of student	18.87	37.74	24.53	16.98	1.89		
4	Whether the infrastructural facilities is available in college	24.53	32.08	28.30	13.21	1.89		
5	Whether the content of syllabus is useful for fulfillment of needs of society/industry/healthcare system	24.53	35.85	26.42	13.21	0.00		
6	The overall content and design of the syllabus	18.87	35.85	26.42	15.09	3.77		



	Students Feedback Analysis Report 2018-19								
	D. Pharm Second year (Total students-28)								
		Per	centage o	of Studer	nt who answer	ed			
SN	Questions	Excellent	Very Good	Good	Satisfactory	Poor			
1	Whether the contents of various subject given in details	28.57	35.71	25.00	7.14	3.57			
2	Whether college conducts the regular theory and practical as per curriculum/syllabus	25.00	39.29	28.57	3.57	3.57			
3	Whether curriculum develops overall personality and skill of student	35.71	25.00	21.43	17.86	0.00			
4	Whether the infrastructural facilities is available in college	35.71	32.14	25.00	7.14	0.00			
5	Whether the content of syllabus is useful for fulfillment of needs of society/industry/healthcare system	25.00	35.71	28.57	10.71	0.00			
6	The overall content and design of the syllabus	35.71	28.57	14.29	14.29	7.14			

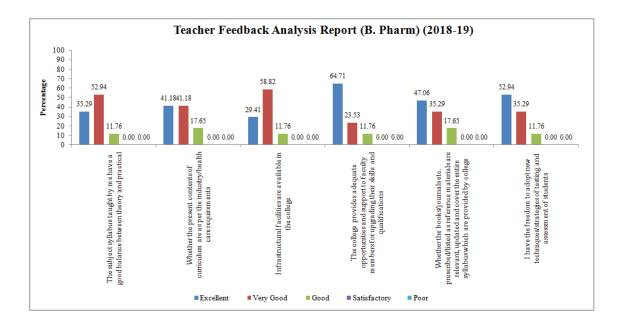


	Students Feedback Analysis Report 2018-19							
	D. Pharm Firs	st year (Tota	al student	s-55)				
		Per	centage o	of Studer	nt who answer	ed		
SN	Questions	Excellent	Very Good	Good	Satisfactory	Poor		
1	Whether the contents of various subject given in details	21.82	40.00	32.73	3.64	1.82		
2	Whether college conducts the regular theory and practical as per curriculum/syllabus	18.18	34.55	36.36	7.27	3.64		
3	Whether curriculum develops overall personality and skill of student	21.82	45.45	18.18	12.73	1.82		
4	Whether the infrastructural facilities is available in college	18.18	50.91	18.18	9.09	3.64		
5	Whether the content of syllabus is useful for fulfillment of needs of society/industry/healthcare system	23.64	32.73	32.73	10.91	0.00		
6	The overall content and design of the syllabus	18.18	49.09	10.91	10.91	10.91		



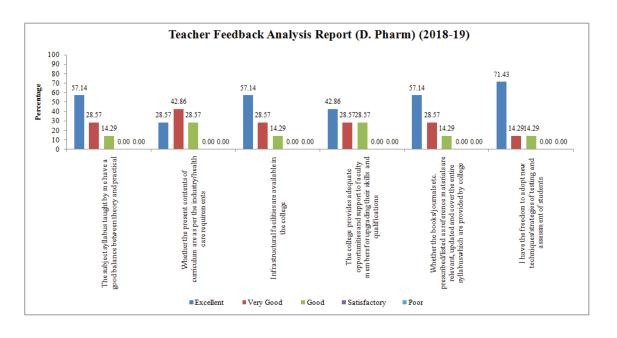
# Stakeholder feedback report on curriculum (Students, Teachers, Employers and Alumni)

	Teacher Feedback Analysis Report 2018-19							
	Total number of B. Pharm teacher 17							
		Percentage of teacher who answered						
SN	Questions	Excellent	Very Good	Good	Satisfactory	Poor		
1	The subject syllabus taught by me have a good balance between theory and practical	35.29	52.94	11.76	0.00	0.00		
2	Whether the present contents of curriculum are as per the industry/health care requirements	41.18	41.18	17.65	0.00	0.00		
3	Infrastructural facilities are available in the college	29.41	58.82	11.76	0.00	0.00		
4	The college provides adequate opportunities and support to faculty members for upgrading their skills and qualifications	64.71	23.53	11.76	0.00	0.00		
5	Whether the books/journals etc. prescribed/listed as reference materials are relevant, updated and cover the entire syllabus which are provided by college	47.06	35.29	17.65	0.00	0.00		
6	I have the freedom to adopt new techniques/strategies of testing and assessment of students	52.94	35.29	11.76	0.00	0.00		



# Stakeholder feedback report on curriculum (Students, Teachers, Employers and Alumni)

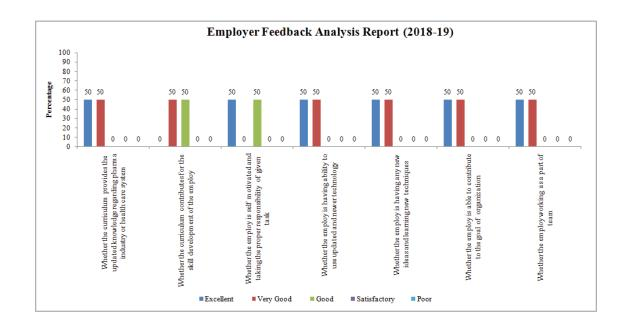
	Teacher Feedback Analysis Report 2018-19							
	Total number of D. Pharm teacher 07							
		Percentage of teacher who answered						
SN	Questions	Excellent	Very Good	Good	Satisfactory	Poor		
1	The subject syllabus taught by me have a good balance between theory and practical	57.14	28.57	14.29	0.00	0.00		
2	Whether the present contents of curriculum are as per the industry/health care requirements	28.57	42.86	28.57	0.00	0.00		
3	Infrastructural facilities are available in the college	57.14	28.57	14.29	0.00	0.00		
4	The college provides adequate opportunities and support to faculty members for upgrading their skills and qualifications	42.86	28.57	28.57	0.00	0.00		
5	Whether the books/journals etc. prescribed/listed as reference materials are relevant, updated and cover the entire syllabus which are provided by college	57.14	28.57	14.29	0.00	0.00		
6	I have the freedom to adopt new techniques/strategies of testing and assessment of students	71.43	14.29	14.29	0.00	0.00		



### Stakeholder feedback report on curriculum

#### (Students, Teachers, Employers and Alumni)

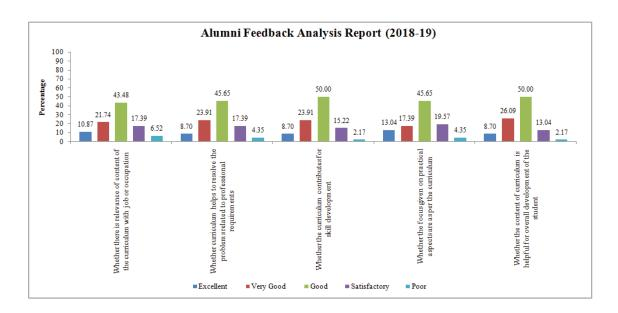
	Employers Feedback Analysis Report 2018-19							
	Total nu	mber of emp						
		Pero	entage of	f employ	er who answe	red		
SN	Questions	Excellent	Very Good	Good	Satisfactory	Poor		
1	Whether the curriculum provides the updated knowledge regarding pharma industry or health care system	50	50	0	0	0		
2	Whether the curriculum contributes for the skill development of the employ	0	50	50	0	0		
3	Whether the employ is self motivated and taking the proper responsibility of given task	50	0	50	0	0		
4	Whether the employ is having ability to use updated and newer technology	50	50	0	0	0		
5	Whether the employ is having any new ideas and learning new techniques	50	50	0	0	0		
6	Whether the employ is able to contribute to the goal of organization	50	50	0	0	0		
7	Whether the employ working as a part of team	50	50	0	0	0		



## Stakeholder feedback report on curriculum

#### (Students, Teachers, Employers and Alumni)

	Alumni Feedback Analysis Report 2018-19							
	Total number of alumni 46							
		Per	rcentage	of alumr	i who answere	ed		
SN	Questions	Excellent	Very Good	Good	Satisfactory	Poor		
1	Whether there is relevance of content of the curriculum with job or occupation	10.87	21.74	43.48	17.39	6.52		
2	Whether curriculum helps to resolve the problems related to professional requirements	8.70	23.91	45.65	17.39	4.35		
3	Whether the curriculum contributes for skill development	8.70	23.91	50.00	15.22	2.17		
4	Whether the focus given on practical aspects are as per the curriculum	13.04	17.39	45.65	19.57	4.35		
5	Whether the content of curriculum is helpful for overall development of the student	8.70	26.09	50.00	13.04	2.17		



## Stakeholder feedback report on curriculum (Students, Teachers, Employers and Alumni) Academic Session 2019-20

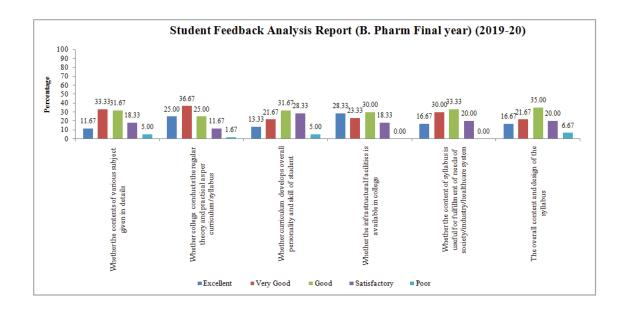
#### SUMMARY OF FEEDBACK OBTAINED FORM STAKEHOLDERS

SN	Stakehol	der	No. of feedback collected	
		B. Pharm Final Year	60	
		B. Pharm Third Year	60	
1	Ct. 1t F 11 1	B. Pharm Second Year	66	
1	Student Feedback on Curriculum	B. Pharm First Year	70	
		D. Pharm First Year	60	
	2	D. Pharm Second Year	38	
2	T I F II I C ' I	B. Pharm Faculty Members	21	
2	Teacher Feedback on Curriculum	D. Pharm Faculty Members	07	
4	Alumni Fardhaelt an Cumiaulum	B. Pharm Alumni	50	
4	Alumni Feedback on Curriculum	D. Pharm Alumni	25	
4	Employer Feedback on Curriculum		02	

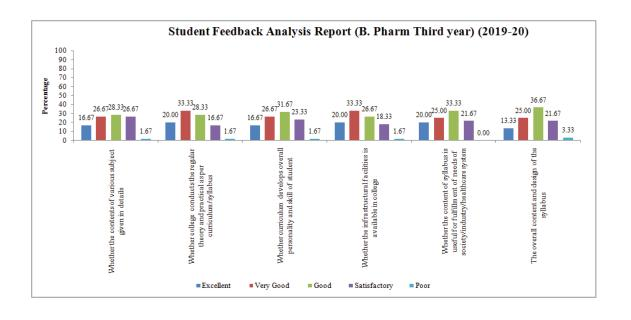
SEAL SEAL SEAL

Dr. Satish B. Kosalge
Principal
HI-Tech College of Pharmacy
CHANDRAPUR.

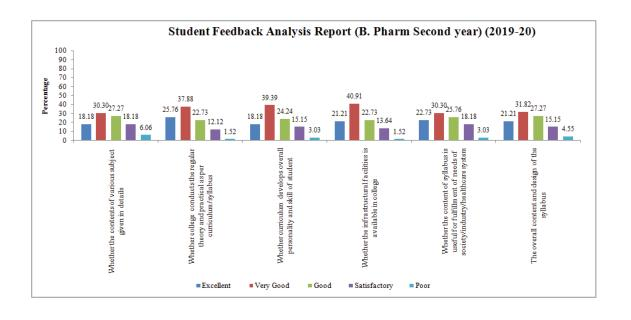
	Student Feedback Analysis Report 2019-20							
	B. Pharm Fina	al year (Tota	al student	s-60)				
		Per	centage o	of Studer	nt who answer	ed		
SN	Questions	Excellent	Very Good	Good	Satisfactory	Poor		
1	Whether the contents of various subject given in details	11.67	33.33	31.67	18.33	5.00		
2	Whether college conducts the regular theory and practical as per curriculum/syllabus	25.00	36.67	25.00	11.67	1.67		
3	Whether curriculum develops overall personality and skill of student	13.33	21.67	31.67	28.33	5.00		
4	Whether the infrastructural facilities is available in college	28.33	23.33	30.00	18.33	0.00		
5	Whether the content of syllabus is useful for fulfillment of needs of society/industry/healthcare system	16.67	30.00	33.33	20.00	0.00		
6	The overall content and design of the syllabus	16.67	21.67	35.00	20.00	6.67		



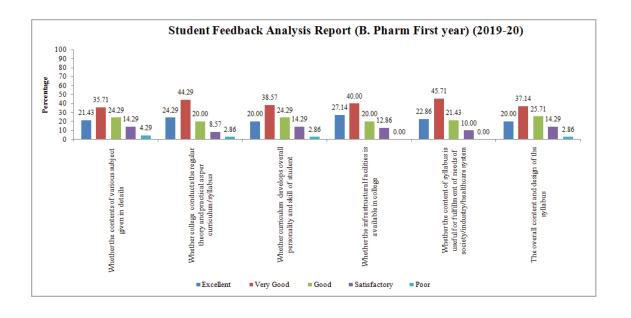
	Students Feedba	ack Analysis	Report 2	2019-20		
	B. Pharm Thir					
		Per	centage o	of Studer	nt who answer	ed
SN	Questions	Excellent	Very Good	Good	Satisfactory	Poor
1	Whether the contents of various subject given in details	16.67	26.67	28.33	26.67	1.67
2	Whether college conducts the regular theory and practical as per curriculum/syllabus	20.00	33.33	28.33	16.67	1.67
3	Whether curriculum develops overall personality and skill of student	16.67	26.67	31.67	23.33	1.67
4	Whether the infrastructural facilities is available in college	20.00	33.33	26.67	18.33	1.67
5	Whether the content of syllabus is useful for fulfillment of needs of society/industry/healthcare system	20.00	25.00	33.33	21.67	0.00
6	The overall content and design of the syllabus	13.33	25.00	36.67	21.67	3.33



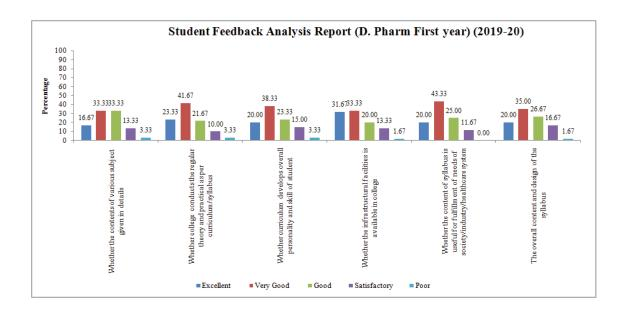
	Students Feedback Analysis Report 2019-20								
	B. Pharm Secon	nd year (To	tal studer	nts-66)					
		Per	centage o	of Studer	nt who answer	ed			
SN	Questions	Excellent	Very Good	Good	Satisfactory	Poor			
1	Whether the contents of various subject given in details	18.18	30.30	27.27	18.18	6.06			
2	Whether college conducts the regular theory and practical as per curriculum/syllabus	25.76	37.88	22.73	12.12	1.52			
3	Whether curriculum develops overall personality and skill of student	18.18	39.39	24.24	15.15	3.03			
4	Whether the infrastructural facilities is available in college	21.21	40.91	22.73	13.64	1.52			
5	Whether the content of syllabus is useful for fulfillment of needs of society/industry/healthcare system	22.73	30.30	25.76	18.18	3.03			
6	The overall content and design of the syllabus	21.21	31.82	27.27	15.15	4.55			



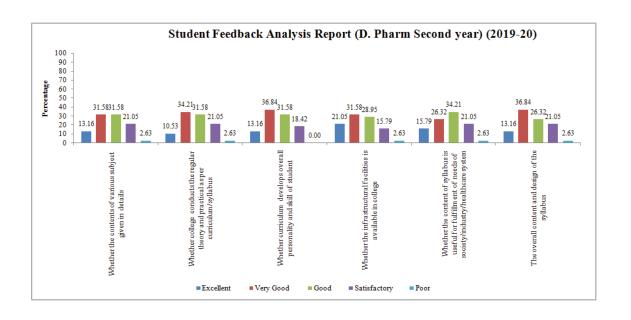
	Students Feedback Analysis Report 2019-20							
	B. Pharm Firs	t year (Tota	al student	s-70)				
		Per	centage o	of Studer	nt who answer	ed		
SN	Questions	Excellent	Very Good	Good	Satisfactory	Poor		
1	Whether the contents of various subject given in details	21.43	35.71	24.29	14.29	4.29		
2	Whether college conducts the regular theory and practical as per curriculum/syllabus	24.29	44.29	20.00	8.57	2.86		
3	Whether curriculum develops overall personality and skill of student	20.00	38.57	24.29	14.29	2.86		
4	Whether the infrastructural facilities is available in college	27.14	40.00	20.00	12.86	0.00		
5	Whether the content of syllabus is useful for fulfillment of needs of society/industry/healthcare system	22.86	45.71	21.43	10.00	0.00		
6	The overall content and design of the syllabus	20.00	37.14	25.71	14.29	2.86		



	Students Feedback Analysis Report 2019-20							
	D. Pharm Firs	st year (Tota	al student	s-60)				
		Per	centage o	of Studer	nt who answer	ed		
SN	Questions	Excellent	Very Good	Good	Satisfactory	Poor		
1	Whether the contents of various subject given in details	16.67	33.33	33.33	13.33	3.33		
2	Whether college conducts the regular theory and practical as per curriculum/syllabus	23.33	41.67	21.67	10.00	3.33		
3	Whether curriculum develops overall personality and skill of student	20.00	38.33	23.33	15.00	3.33		
4	Whether the infrastructural facilities is available in college	31.67	33.33	20.00	13.33	1.67		
5	Whether the content of syllabus is useful for fulfillment of needs of society/industry/healthcare system	20.00	43.33	25.00	11.67	0.00		
6	The overall content and design of the syllabus	20.00	35.00	26.67	16.67	1.67		



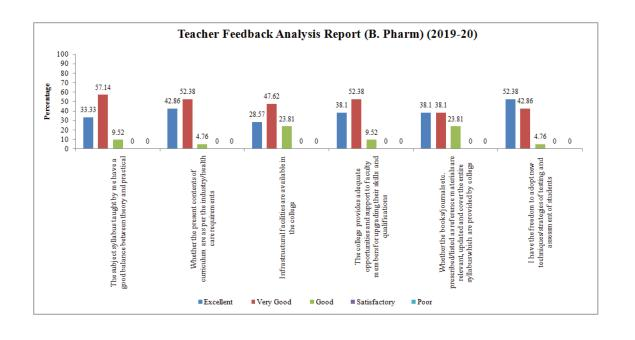
	Students Feedback Analysis Report 2019-20							
	D. Pharm Seco							
		Per	centage o	of Studen	nt who answer	ed		
SN	Questions	Excellent	Very Good	Good	Satisfactory	Poor		
1	Whether the contents of various subject given in details	13.16	31.58	31.58	21.05	2.63		
2	Whether college conducts the regular theory and practical as per curriculum/syllabus	10.53	34.21	31.58	21.05	2.63		
3	Whether curriculum develops overall personality and skill of student	13.16	36.84	31.58	18.42	0.00		
4	Whether the infrastructural facilities is available in college	21.05	31.58	28.95	15.79	2.63		
5	Whether the content of syllabus is useful for fulfillment of needs of society/industry/healthcare system	15.79	26.32	34.21	21.05	2.63		
6	The overall content and design of the syllabus	13.16	36.84	26.32	21.05	2.63		



### Stakeholder feedback report on curriculum

#### (Students, Teachers, Employers and Alumni)

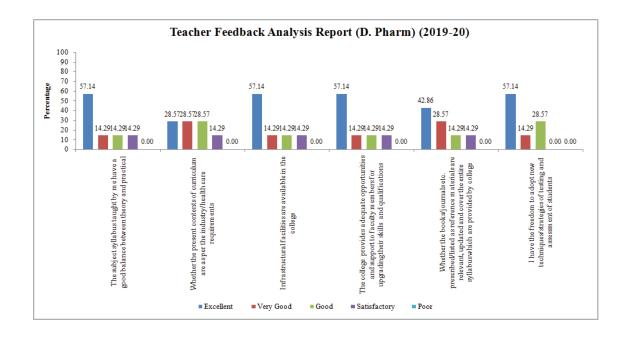
	Teacher Feedback Analysis Report 2019-20							
	Total number of B. Pharm teacher 21							
		Per	centage o	of Studen	nt who answer	ed		
SN	Questions	Excellent	Very Good	Good	Satisfactory	Poor		
1	The subject syllabus taught by me have a good balance between theory and practical	33.33	57.14	9.52	0.00	0.00		
2	Whether the present contents of curriculum are as per the industry/health care requirements	42.86	52.38	4.76	0.00	0.00		
3	Infrastructural facilities are available in the college	28.57	47.62	23.81	0.00	0.00		
4	The college provides adequate opportunities and support to faculty members for upgrading their skills and qualifications	38.10	52.38	9.52	0.00	0.00		
5	Whether the books/journals etc. prescribed/listed as reference materials are relevant, updated and cover the entire syllabus which are provided by college	38.10	38.10	23.81	0.00	0.00		
6	I have the freedom to adopt new techniques/strategies of testing and assessment of students	52.38	42.86	4.76	0.00	0.00		



#### Stakeholder feedback report on curriculum

#### (Students, Teachers, Employers and Alumni)

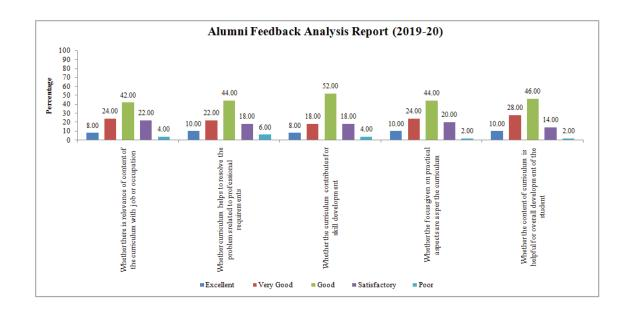
	Teacher Feedback Analysis Report 2019-20							
	Total numbe							
		Per	centage o	centage of Student who answered				
SN	Questions	Excellent	Very Good	Good	Satisfactory	Poor		
1	The subject syllabus taught by me have a good balance between theory and practical	57.14	14.29	14.29	14.29	0.00		
2	Whether the present contents of curriculum are as per the industry/health care requirements	28.57	28.57	28.57	14.29	0.00		
3	Infrastructural facilities are available in the college	57.14	14.29	14.29	14.29	0.00		
4	The college provides adequate opportunities and support to faculty members for upgrading their skills and qualifications	57.14	14.29	14.29	14.29	0.00		
5	Whether the books/journals etc. prescribed/listed as reference materials are relevant, updated and cover the entire syllabus which are provided by college	42.86	28.57	14.29	14.29	0.00		
6	I have the freedom to adopt new techniques/strategies of testing and assessment of students	57.14	14.29	28.57	0.00	0.00		



### Stakeholder feedback report on curriculum

#### (Students, Teachers, Employers and Alumni)

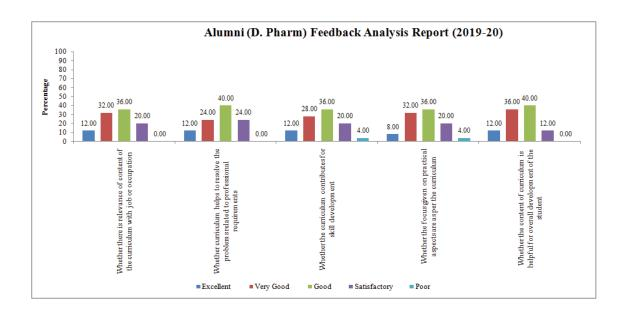
	Alumni (B. Pharm) Feedback Analysis Report 2019-20							
	Total number of alumni 50							
		Per	centage o	of Studer	nt who answer	ed		
SN	Questions	Excellent	Very Good	Good	Satisfactory	Poor		
1	Whether there is relevance of content of the curriculum with job or occupation	8.00	24.00	42.00	22.00	4.00		
2	Whether curriculum helps to resolve the problems related to professional requirements	10.00	22.00	44.00	18.00	6.00		
3	Whether the curriculum contributes for skill development	8.00	18.00	52.00	18.00	4.00		
4	Whether the focus given on practical aspects are as per the curriculum	10.00	24.00	44.00	20.00	2.00		
5	Whether the content of curriculum is helpful for overall development of the student	10.00	28.00	46.00	14.00	2.00		



### Stakeholder feedback report on curriculum

#### (Students, Teachers, Employers and Alumni)

Alumni (D. Pharm) Feedback Analysis Report 2019-20										
Total number of alumni 25										
SN	Questions	Percentage of Student who answered								
		Excellent	Very Good	Good	Satisfactory	Poor				
1	Whether there is relevance of content of the curriculum with job or occupation	12.00	32.00	36.00	20.00	0.00				
2	Whether curriculum helps to resolve the problems related to professional requirements	12.00	24.00	40.00	24.00	0.00				
3	Whether the curriculum contributes for skill development	12.00	28.00	36.00	20.00	4.00				
4	Whether the focus given on practical aspects are as per the curriculum	8.00	32.00	36.00	20.00	4.00				
5	Whether the content of curriculum is helpful for overall development of the student	12.00	36.00	40.00	12.00	0.00				



#### Stakeholder feedback report on curriculum

#### (Students, Teachers, Employers and Alumni)

Employers Feedback Analysis Report 2019-20									
Total number of employer 02									
SN	Questions	Percentage of Student who answered							
		Excellent	Very Good	Good	Satisfactory	Poor			
1	Whether the curriculum provides the updated knowledge regarding pharma industry or health care system	50	50	0	0	0			
2	Whether the curriculum contributes for the skill development of the employ	0	50	50	0	0			
3	Whether the employ is self motivated and taking the proper responsibility of given task	50	50	0	0	0			
4	Whether the employ is having ability to use updated and newer technology	50	50	0	0	0			
5	Whether the employ is having any new ideas and learning new techniques	50	50	0	0	0			
6	Whether the employ is able to contribute to the goal of organization	100	0	0	0	0			
7	Whether the employ working as a part of team	50	50	0	0	0			

